

Ecophon Solo[™] Matrix

The system provides quick and easy installation with highest accuracy and a vast range of design possibilities. Each panel has a built in hatch function, and can easily be demounted. Suitable for larger areas where high coverage is required but a wall to wall solution is not possible.



SYSTEM RANGE



Size, mm	600×1040	600x1200	600x2400	1200×1040	1200×1200	2400×1040	2400×1200
T24	•	•	•	•	•	•	•
Thickness	40	40	40	40	40	40	40
Inst. Diagr.	M502	M501, M503	M501, M503	M502	M501	M502	M501

© Saint-Gobain Ecophon AB Ecophon Solo™ Matrix, 2023-02-02







Connect Panel Cross Bar on rear side of Solo Matrix panel



Solo Matrix system



Section of Solo Matrix system

Acoustic

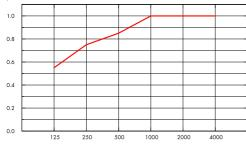


The first diagram refers to clusters >10 m². The second diagram to a cluster of four panels (1200x1040 mm) in a row with a distance of 40 mm (M502). If the clusters are arranged with distances between the clusters <0,5 meters, the Aeq per cluster will be slightly reduced.

Sound Absorption:

Test results according to EN ISO 354. Classification according to EN ISO 11654.

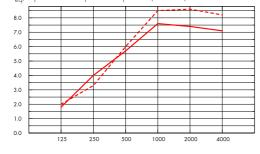




Solo Matrix 40 mm, 300 mm o.d.s.o.d.s = overall depth of system

Frequency Hz

 $A_{\rm eq}$, Equivalent absorption area per unit (m² sabin)



- Solo Matrix 40 mm (M502), 300 mm o.d.s.
- --- Solo Matrix 40 mm (M502), 600 mm o.d.s.

o.d.s = overall depth of system

THK	o.d.s. mm		$lpha_{p'}$ Pr	actical sound	d absorption c	coefficient		$\alpha_{_{\mathrm{W}}}$	Sound absorption class
mm O.	O.u.s. IIIIII	125 Hz	250 Hz	500 Hz	1000 Hz	2000 Hz	4000 Hz	o. _₩	Sound absorption class
40	300	0.55	0.75	0.85	1.00	1.00	1.00	0.95	A

Frequency Hz

THK	o.d.s. mm		A _{eq}	. Equivalent abso	rption area per unit	(m² sabin)	
mm	0.0.5. 111111	125 Hz	250 Hz	500 Hz	1000 Hz	2000 Hz	4000 Hz
40	300	1.8	4.0	5.7	7.6	7.4	<i>7</i> .1
40	600	2.0	3.3	6.0	8.5	8.6	8.2
40	1000	2.1	3.5	6.4	9.1	9.2	9.0

Indoor Air Quality



Certificate / Label	
Eurofins Indoor Air Comfort®	IAC
French VOC	А
Finnish M 1	•







© Saint-Gobain Ecophon AB Ecophon Solo™ Matrix, 2023-02-02



Environmental Footprint

	kg CO2 equiv/m²	Life-cycle stages A1 to C4 from EPD, in conformity with ISO 14025 / EN 15804
Solo Matrix	7,52	14023 / LIN 13004



Circularity

Minimum post-consumer recycled content	62%
Recyclability	Fully recyclable



Fire safety

Country	Standard	Class	The glass wool core of the tiles is tested and classified as non-combustible according to EN ISO 1182.
Europe	EN 13501-1	A2-s1,d0	non-combustible according to LTV 130-1162.



Humidity Resistance

Class C, relative humidity 95% and 30°C, according to EN 13964:2014



Visual appearance

White Frost, nearest NCS colour sample S 0500-N, 85% light reflectance. Gloss < 1.



Cleanability

Daily dusting and vacuum cleaning. Weekly wet wiping.



Accessibility

Each panel is individually demountable from below. Panels are equipped with hatch function.



Installation

For design possibilities including installation direction and integrations, see installation guides, installation diagrams and drawing aid. For informatin regarding minimum overall depth of system see quantity specification.



Mechanical properties

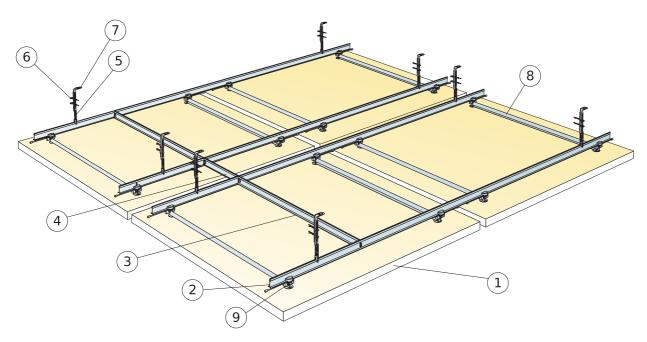
The panels can take small loads with largest aperture diameter of 100 mm. The load is restricted to maximum 250g between two Panel cross bars. For heavier loads see Installation guide.



CE

Ecophon ceiling systems are CE marked according to the European harmonized standard EN13964:2014. CE marked construction products are covered by a Declaration of Performance (DOP) which enables customers and users to easily compare performance of products available on the European market.

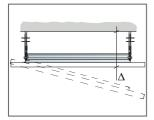
© Saint-Gobain Ecophon AB Ecophon Solo™ Matrix, 2023-02-02



© Ecophon Group

QUANTITY SPECIFICATION (EXCL. WASTAGE)

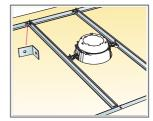
		Size, mm			
		600×1200	600×2400	1200×1200	2400×1200
1	Solo Matrix	0,72m² / tile	1,44m² / tile	1,44m² / tile	2,88m² / tile
2	Connect T24 Main runner, installed with spacing 900 mm and 300 mm	1,67m/m²	1,67m/m²	1,67m/m²	1,67m/m²
3	Connect T24 Cross tee, L=900 mm, installed with spacing 1800 mm	0,42m/m²	0,42m/m ²	0,42m/m²	0,42m/m ²
4	Connect T24 Cross tee, L=300 mm, installed with spacing 2400 mm	O,11m/m ²	0,11m/m ²	O,11m/m ²	O,11m/m ²
5	Connect Nonius Hanger Lower, installed with spacing 1800 mm	0,95/m²	0,95/m²	0,95/m²	0,95/m²
6	Connect Split pin 0078 (2/hanger)	1,9/m²	1,9/m²	1,9/m²	1,9/m²
7	Connect Nonius hanger upper, installed with spacing 1800 mm	0,95/m²	0,95/m²	0,95/m²	0,95/m²
8	Connect Panel cross bar	2/panel	4/panel	2/panel	3/panel
9	Connect Panel connector	4/panel	8/panel	4/panel	6/panel
	Δ Min. overall depth of system: 305 mm	-	-	-	-
	Quantity specification based on 40 mm gap between all panels		-	-	
	Stabilization could be required, see installation guide for more details				



See Quantity Specification

Modu l ar size	Exact size
600x1200	560x1160
600x2400	560x2360
1200x1200	1160x1160
2400x1200	2360x1160

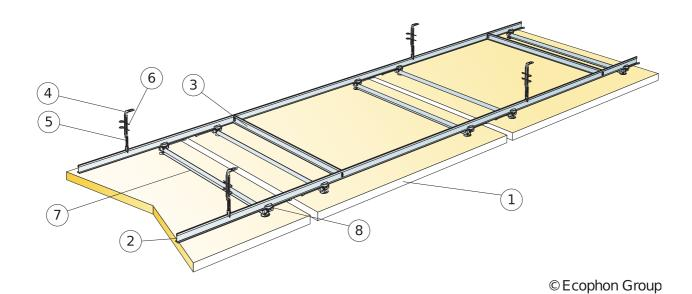
The left column shows modular sizes and the right exact panel sizes.



For heavier integrations use Connect Cross Tee and Connect Angle Bracket.

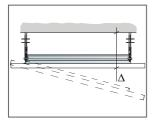
Size, mm	Max live load (N)	Min load bearing capacity (N)
600x1200x40	5	160
600x2400x40	5	160
1200x1200x40	5	160
2400x1200x40	5	160

Live load/load bearing capacity



QUANTITY SPECIFICATION (EXCL. WASTAGE)

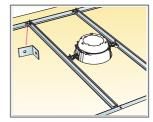
	Size, mm	Size, mm	
	600×1040	1200×1040	2400×1040
Ecophon Master Matrix in rows	0,63m²/panel	1,25m²/panel	2,50m²/panel
Connect T24 Main runner, installed with spacing 900 mm	1,93m/m²	1,93m/m²	1,93m/m²
Connect T24 Cross tee, L=900 mm, installed with spacing 1800 mm	0,49m/m²	0,49m/m ²	0,49m/m²
Connect Nonius hanger upper, installed with spacing 1800 mm	1,07/m²	1,07/m²	1,07/m²
Connect Nonius Hanger Lower, installed with spacing 1800 mm	1,07/m²	1,07/m²	1,07/m²
Connect Split pin 0078 (2/hanger)	2,14/m²	2,14/m²	2,14/m²
Connect Panel cross bar	2/panel	2/panel	3/panel
Connect Panel connector	4/panel	4/panel	6/panel
Δ Min. overall depth of system: 305 mm		-	-
Quantity specification based on 40 mm gap between panels in installation direction		-	-
Stabilization could be required, see installation guide for more details		-	



See Quantity Specification

Modular size	Exact size
600x1040	560x1000
1200x1040	1160×1000
2400x1040	2360x1000

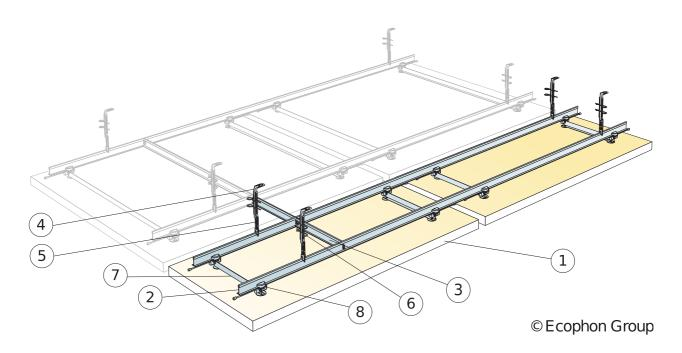
The left column shows modular sizes and the right exact panel sizes.



For heavier integrations use Connect Cross Tee and Connect Angle Bracket.

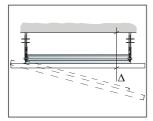
Size, mm	Max live load (N)	Min load bearing capacity (N)
600x1040x40	5	160
1200x1040x40	5	160
2400x1040x40	5	160

Live load/load bearing capacity



QUANTITY SPECIFICATION (EXCL. WASTAGE)

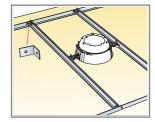
		Size, mm	Size, mm	
		600×1200	600×2400	
	Solo Matrix	0,72m²/panel	1,44m²/panel	
2	Connect T24 Main runner, installed with spacing 900 mm and 300 mm	1,67m/m²	1,67m/m²	
3	Connect T24 Cross tee, L=300 mm, installed with spacing 2400 mm	O,11m/m²	O,11m/m ²	
ı	Connect Nonius hanger upper, installed with spacing 1800 mm	0,95/m²	0,95/m²	
	Connect Nonius Hanger Lower, installed with spacing 1800 mm	0,95/m²	0,95/m²	
)	Connect Split pin 0078 (2/hanger)	1,9/m²	1,9/m²	
,	Connect Panel cross bar	2/panel	4/panel	
3	Connect Panel connector	4/panel	8/panel	
	Δ Min. overall depth of system: 305 mm			
	Quantity specification based on 40 mm gap between all panels	-	-	
	Stabilization could be required, see installation guide for more details		-	
-				



See Quantity Specification

Modular size	Exact size
600x1200	560x1160
600x2400	560x2360
1200x1200	1160x1160
2400x1200	2360x1160

The left column shows modular sizes and the right exact panel sizes.



For heavier integrations use Connect Cross Tee and Connect Angle Bracket.

Live load/load bearing capacity