SPORTS AND LEISURE WASHROOM SOLUTIONS





FRANKE WATER SYSTEMS

World leader in supplying stadia and leisure solutions

⁶⁶ Franke's brand promise is to 'Make It Wonderful', whether you are a business partner or an end user **99**

Over 230 years of experience

Franke has specialised in products for commercial washrooms for over 230 years. Dart Valley Systems is a market leader in water-saving products and automatic washroom solutions, supplying products into the healthcare market for more than 35 years. Together Franke and DVS provide one wonderful solution to specialist applications.

Our extensive knowledge enables us to understand the key considerations required in sport and leisure washrooms, and we have designed suitable products for sports stadiums, leisure facilities and event venues. This stadia and leisure package covers everything from public areas and player dressing rooms right through to luxurious restrooms in VIP and banqueting areas. Many of these products are also suitable for pubs, restaurants and other leisure facilities.



2 - 3

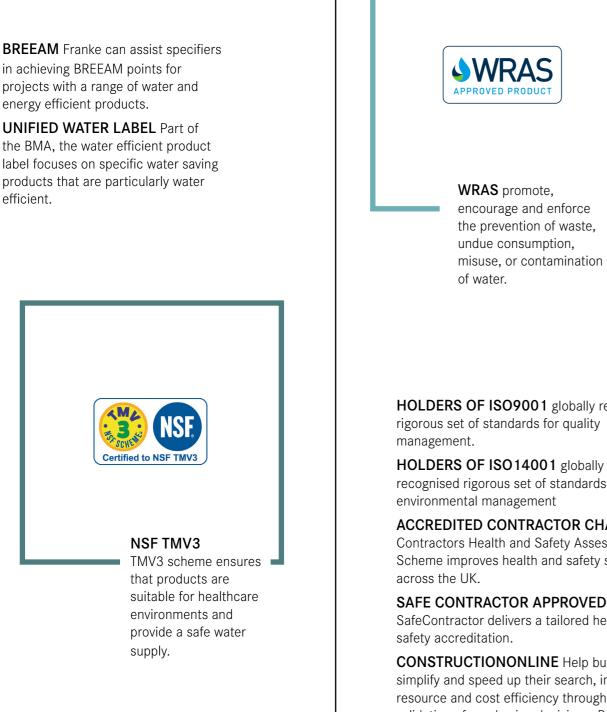
Contents

Accreditations	
Planox washtroughs	6
Miranit washtroughs without splashback	8
Miranit washtroughs with splashback	10
Showers	12
Touch-free taps	14
Manual and self-closing taps	16
Stainless steel accessories	18
Soap and sanitiser dispensers	20
Drinking fountains	26
WCs	28
Urinals	30
WC and urinal flushing	32
Cleaning and janitorial	34
Catering	36
Accessible	38

Illey Systems

RANKI

ACCREDITATIONS



WRAS

encourage and enforce the prevention of waste, undue consumption, misuse, or contamination

HOLDERS OF ISO9001 globally recognised rigorous set of standards for quality

recognised rigorous set of standards for environmental management

ACCREDITED CONTRACTOR CHAS The Contractors Health and Safety Assessment Scheme improves health and safety standards

SAFE CONTRACTOR APPROVED

SafeContractor delivers a tailored health and

CONSTRUCTIONONLINE Help buyers to simplify and speed up their search, improving resource and cost efficiency through the validation of purchasing decisions. Based on suppliers completion of multiple document working to the PAS 91 criteria.

RIBA CPD We offer a choice of RIBA approved CPD interactive seminars - a must for anyone specifying washrooms for commercial projects.

BMA The Bathroom Manufacturers association acts as an information highway between Industry Government and the consumer on all issues that affect the bathroom business in the UK.

WELS Australian Standards relating to product quality, including health and safety efficiency.

()

CE MARKING is


applied to products to indicate conformity to the current regulations. Certifications can be found on our websites.

4 - 5



NBS PLUS & NATIONAL

BIM LIBRARY A library of building products, with over 200 products listed and a number of corresponding BIM models for both Franke and Dart Valley branded ranges.



PLANOX WASHTROUGHS Seamlessly welded stainless steel washtroughs

Stainless steel washtroughs

The Planox range of washtroughs offers a functional, easy-to-clean and user-friendly solution whilst ensuring optimum hygiene. Manufactured from 1.2mm thick grade 1.4301 (304) stainless steel with a satin polished finish, these troughs can withstand high usage and busy areas such as stadiums, sports halls and leisure centres. The troughs are seamlessly welded using an innovative robotic laser, making them highly resistant to dirt and bacteria. The 1cm lowered tap ledge stops water from spilling onto the floor, preventing hazards and maintaining excellent levels of hygiene.

Planox washtroughs for deck mounted taps

PL6T-UK	203.0564.759	600mm trough with tap ledge	
PL8T-UK	203.0564.760	800mm trough with tap ledge	
PL12T-UK	203.0563.654	1200mm trough with tap ledges	
PL16T-UK	203.0564.761	1600mm trough with tap ledge	
PL18T-UK	203.0564.762	1800mm trough with tap ledge	
PL24T-UK	203.0564.763	2400mm trough with tap ledge	
PL30T-UK	203.0564.767	3000mm trough with tap ledge	

Planox washtroughs for bib taps

PL6-UK	203.0564.719	600mm trough without tap ledge
PL8-UK	203.0564.751	800mm trough without tap ledge
PL12-UK	203.0564.752	1200mm trough without tap ledge
PL16-UK	203.0564.754	1600mm trough without tap ledge
PL18-UK	203.0564.755	1800mm trough without tap ledge
PL24-UK	203.0564.757	2400mm trough without tap ledge
PL30-UK	203.0564.758	3000mm trough without tap ledge


Optional shrouds

Conceal plumbing by adding a shroud (available in two sizes).

PL-SHROUD LRG	203.0563.655	For troughs with tap ledge
PL-SHROUD SML	203.0564.788	For troughs without tap ledge



All troughs are available with deck mounted and bib taps (see brassware on pages 12-15)



6-7

Bespoke lengths between 600mm and 3000mm, with/without splashback or tap ledge are also available. Please call us on 01246 458900 to discuss your requirements.





Stratos touch-free paper towel dispenser Infrared sensor and

integrated tear-off edge. **STRX630** 201.0000.006

MIRANIT WASHTROUGHS Robust composite washtroughs that leave a long lasting impression

Miranit composite washtroughs

Franke's SOLX washtroughs are manufactured from a unique, robust material, making them ideal for any sports or entertainment establishment. Miranit is cast in a single mould without any seams or joints and has excellent material properties; it is temperature resistant up to 80°C and is shatterproof, unlike most ceramics on the market. Finished with a gel coat surface, Miranit is easy to clean and maintain and boasts excellent hygiene standards for busy environments such as sports stadiums.

2 PERSON MIRANIT COMPOSITE WASHTROUGH

Trough dimensions: 1200 x 170 x 480mm (W x H x D)

SOLX1200	203.0000.217	Without tap holes
SOLX1200T	203.0000.226	With tap holes
SOLX1200E	203.0000.218	With electronic taps
SOLX1200MF3	203.0547.761	With self-closing taps

3 PERSON MIRANIT COMPOSITE WASHTROUGH

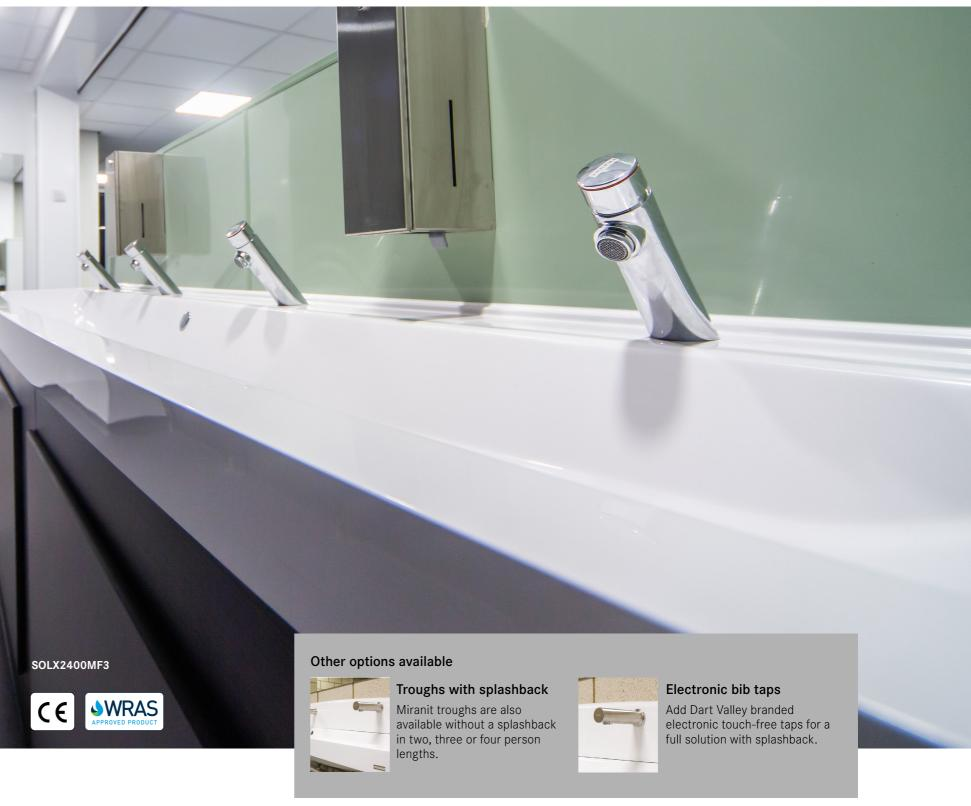
Trough dimensions: 1800 x 170 x 480mm (W x H x D)

SOLX1800	203.0000.229	Without tap holes
SOLX1800T	203.0000.238	With tap holes
SOLX1800E	203.0000.230	With electronic taps
SOLX1800MF3	203.0547.762	With self-closing taps

4 PERSON MIRANIT COMPOSITE WASHTROUGH

Trough dimensior	ns: 2400 x 170 x	480mm (W x H x D)
SOLX2400	203.0000.241	Without tap holes
SOLX2400T	203.0000.249	With tap holes
SOLX2400E	203.0000.242	With electronic taps
SOLX2400MF3	203.0547.763	With self-closing taps





8 __9

MIRANIT WASHTROUGHS

Robust composite washtroughs that leave a long lasting impression

Miranit composite washtroughs with splashback

The Miranit composite washtroughs with splashback allows bib taps to be fitted directly to the unit. The splashback conceals the pipework allowing for wall-mounted taps in spaces without a void behind the wall.

Franke's SOLX washtroughs are manufactured from a unique, robust material, making them ideal for any sports or entertainment establishment. Miranit is cast in a single mould without any seams or joints and has excellent material properties; it is temperature resistant up to 80°C and is shatterproof, unlike most ceramics on the market. Finished with a gel coat surface, Miranit is easy to clean and maintain and boasts excellent hygiene standards for busy environments such as sports stadiums.

2 PERSON MIRANIT COMPOSITE WASHTROUGH

Trough dimensions: 1200 x 360 x 480mm (W x H x D)

SOLX1200SB	203.0000.220	With splash-back
SOLX1200SBE	203.0000.221	With splash-back & electronic taps
SOLX1200SBM	203.0000.222	With splash-back & self-closing taps

3 PERSON MIRANIT COMPOSITE WASHTROUGH

Trough dimensions: 1800 x 360 x 480mm (W x H x D)

SOLX1800SB	203.0000.232	With splash-back
SOLX1800SBE	203.0000.233	With splash-back & electronic taps
SOLX1800SBM	203.0000.234	With splash-back & self-closing taps

4 PERSON MIRANIT COMPOSITE WASHTROUGH

Trough dimensions: 2400 x 360 x 480mm (W x H x D)

SOLX2400SB	203.0000.244	With splash-back
SOLX2400SBE	203.0000.245	With splash-back & electronic taps
SOLX2400SBM	203.0000.246	With splash-back & self-closing taps





Impact resistant



10 - 11

CASE STUDY

These troughs were installed at the prestigious Kia Oval cricket ground, Kennington.

Read more online



Self-closing taps

Add Franke branded self-closing taps from the F3 or F5 range for a full solution. Deck mounted and wall mounted versions available.

FROM PLAYERS DRESSING ROOMS TO GYM TOILETS Water saving showers

Showers for changing rooms

It is essential to consider showers as a critical component in athletic facilities, such as Olympic training camps, athletic centres and football academies. All users must have somewhere to shower before and after training, whether track and field, football, or swimming. In players changing rooms, public swimming pools or gym toilets, showers leave a lasting impression and are a significant factor when choosing a fitness or activity centre. These products are designed to be robust and withstand high footfall and continuous use whilst offering high energy efficiency and sustainability credentials.





F5E THERM SHOWER PANEL

Electronically controlled Miranit composite shower panel for wall mounting with thermostatic mixer.

- Shower head required*
- Battery or power supply required
- Extension cable required

F5ET2026 210.0596.038



PROGRAMMABLE SENSOR AND SHOWER HEAD

Programmable shower sensor and Franke shower head offer compact solution in busy stadium shower rooms.

 AC02-021
 210.0665.775
 Programmable sensor

 SHAC0013
 210.0588.387
 Comfort shower head

F5E THERM SHOWER PANEL

Electronically controlled stainless steel shower panel for wall mounting with thermostatic mixer.

- Shower head required*
- Battery or power supply required
- Extension cable required

F5ET2020 210.0629.651



CEILING HEIGHT SHOWER TOWER

Ceiling height shower tower with high security shower head and tactile switch. With Concealed pipework, ligature resistant design and in-built TMV3.

SH01-005 210.0611.633





Shower head with plastic jet face continuously adjustable between 13–23°.

between 13–23°. SHAC0011 210.0588.384



12 - 13

Did you know we have over 40 different types of showers to suit a wide range of applications. Take a look at our wonderful shower solutions brochure for more options:

View brochure




*AQUAJET-SLIMLINE

Shower head with plastic jet face with anti-lime scale system and low aerosol formation. SHAS0011 210.0588.383

COMPLETE THE WASHROOM Water saving taps

Touch-free taps

The touch-free range of taps provides ultimate flexibility for sports and leisure environments, with three different ranges; Aquarius pillar spouts, Aquarius straight spouts and the classic range. The range of taps are all electronically controlled and provide a hygienic hand washing solution even in the busiest of environments. These WRAS approved faucets come in a range of finishes, from satin and high polish grade 316 stainless steel to high polished chrome-plated brass. The Aquarius range of taps is fully programmable with additional functions such as hygiene purge, lockouts and anti-vandal features. DVS and Franke handheld programmable remotes are sold separately.



*Aquarius taps only



AQUARIUS 45° SPOUT

Touch-free spout with a satin finish and PEX hoses. Nominal 5 litre per minute flow rate.*

AT03-011 208.0000.080 140mm project.



F5E-MIX ELECTRONIC PILLAR MIXERS

For connecting to hot and cold water via connecting hoses, with an integrated backflow preventer. Nominal 5 litres per minute flow rate.

F5EM1001	208.0563.548	battery
F5EM1003	208.0563.549	mains



AQUARIUS STRAIGHT SPOUT

Touch-free spout with a satin finish and PEX hoses. Nominal 5 litre per minute flow rate.*

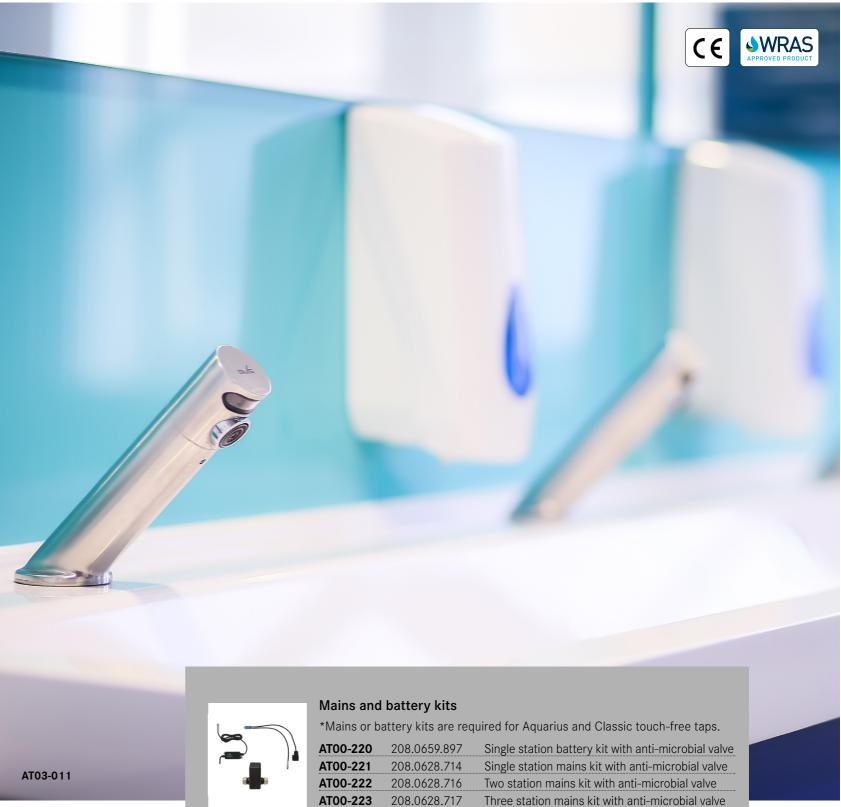
AT02-001	208.0000.077	120mm project.
AT02-011	208.0606.402	170mm project.



CLASSIC SWAN TAP

Touch-free Classic Swan taps with PEX hoses and nominal 5 litre per minute flow rate. Manufactured from chrome plated brass.*

AT01-011	208.0617.515	145mm project.
AT01-001	208.0481.307	145mm project.





*Mains or b	attery kits are req	juired fo
AT00-220	208.0659.897	Single
AT00-221	208.0628.714	Single
AT00-222	208.0628.716	Two st
AT00-223	208.0628.717	Three

14 - 15

COMPLETE THE WASHROOM Self-closing and lever taps

Self-closing and lever taps

In highly frequented washrooms in various sports and leisure establishments, choosing taps that reduce water wastage and vandalism is essential while ensuring efficient hygiene.

The F5 range of taps excel in functionality and style and come in three ranges; electronic, selfclosing and lever taps. The self-closing range is designed with the patented Franke Modular Innovation Cartridge (FRAMIC) that ensures stagnation-free, hydraulic control of the water flow and sets the highest hygiene standards. The F3 range is designed with a classic look in mind and is ideal for various sports and leisure facilities.



*F5S taps only



F5S SELF-CLOSING PILLAR MIXER*

F5S-Mix self-closing pillar mixer with adjustable, turn-proof temperature stop. Designed with the FRAMIC self-closing cartridge. Nominal 5 litres per minute flow rate.

F5SM1001 208.0563.593



F5L-MIX PILLAR LEVER TAP

Designed with a mixing cartridge with ceramic disc technology and thermostatic protection from scalding. Nominal 5 litres per minute flow rate.

F5LM1001	208.0563.591	100mm project.
F5LM1002	208.0563.592	125mm project.



F5S SELF-CLOSING PILLAR TAP*

F5S self-closing pillar tap (pre-mixed) with adjustable flow duration. Designed with the FRAMIC self-closing cartridge. Nominal 5 litres per minute flow rate.

F5SV1001 208.0563.594



F3S SELF-CLOSING PILLAR TAPS

Hydraulically controlled self-closing function which prevents water from flowing back through the system. Nominal 3 litres per minute flow rate.

F5SM1001

FRAMIC

INSIDE

F3SM1001	208.0563.601	mixer tap
F3SV1001	208.0519.518	pre-mixed



The ceramic self-closing cartridge is the first of its kind in tap disc technology and enables a stagnation-free, hydraulic control of water flow ensuring perfect water hygiene. The operation of the cartridge is flow pressure-independent meaning drinking water is kept completely separate to the functional elements of the tap.

16 – 17

ACCESSORISE

Three different ranges to suit all styles and specifications



High quality stainless steel accessories

Breaking away from mismatching sanitaryware and accessories can separate your washroom from the rest. Adding coordinating accessories such as matching soap dispensers, hand dryers and waste bins can bring the room to life and add value to the whole washroom. Accessories available in all three ranges Exos. (EXOS***), Stratos (STRX***) and Rodan (RODX***).



JUMBO TOILET ROLL HOLDER

EXOS670X	201.0479.701
STRX670	201.0000.060
CHRX670	201.0000.059



LIQUID SOAP DISPENSER

EXOS618X	201.0000.041
EXOS618B	201.0000.039
EXOS618W	201.0000.040
STRX619	201.0000.024
RODX619	201.0000.017



EXOS220X	201.0479.675
EXOS220B	201.0479.676
EXOS220W	201.0479.677
STRX220	201.0473.301
RODX310	201.0000.132

18 - 19





DOUBLE TOILET ROLL HOLDER

EXOS676X	201.0479.684
EXOS676B	201.0479.685
EXOS676W	201.0479.687
STRX672	201.0515.181
RODX672	201.0000.056



HAND TOWEL DISPENSER

EXOS637X	201.0000.047
EXOS637B	201.0000.045
EXOS637W	201.0000.046
STRX600	201.0515.168
RODX600	201.0000.000



WASTE BIN

EXOS605X	201.0000.035
EXOS605B	201.0000.033
EXOS605W	201.0000.034
STRX607	201.0000.078
RODX607	201.0000.089

SOAP AND SANITISER DISPENSERS

Robust washroom accessories



20 - 21

WALL MOUNTED SOAP DISPENSER

Minimalistic easy to clean design. Mains PSU or battery operated.

 SD01-005
 201.0557.733
 Nickel brush finish

 SD01-001
 201.0611.320
 Chrome finish

DECK MOUNTED TOUCH-FREE SOAP AND SANITISER DISPENSER †

Touch-free operation with clean design. 2 litre soap tank. Comes complete with mains and battery kit.

SD01-003 201.0624.810

Recommended

AC00-008 201.0631.912 Alcohol-free sanitiser (5L)

DECK MOUNTED PUSH BUTTON SOAP DISPENSER*

With a robust push button top and long spout with 140mm projection. 1 litre liquid soap tank

SD80 201.0000.022

Recommended

SO10L 220.0000.000 Liquid soap (10L)

DECK MOUNTED SOAP DISPENSERS

The range of soap dispenes includes both touch-free and push-button versions. With deck and wall mounted options and various soap and sanitiser extras, this range provides a solution to suit any style of washroom.











Push function*



Touch free operation



Easy to clean

*SD80 only

SOAP AND SANITISER DISPENSERS

Robust touch-free washroom accessories



22 - 23

VANDAL RESISTANT TOUCH-FREE SOAP AND SANITISER DISPENSER

Stainless steel touch-free dispenser suitable for liquid soaps and lotions. 800 ml soap tank. Suitable with 70% alcohol sanitiser (AC00-052).

AC00-030 201.0615.051

EXOS. TOUCH-FREE SOAP DISPENSER

Stainless steel touch-free dispenser suitable for liquid soaps and lotions. 800 ml soap tank.

EXOS625X	201.0000.044	Stainless steel front
EXOS625B	201.0000.042	Black front
EXOS625W	201.0000.043	White front

STRATOS TOUCH-FREE SOAP DISPENSER

Stainless steel touch-free dispenser suitable for liquid soaps and lotions. 800 ml soap tank.

STRX625 201.0000.042

RODAN SANITISER/SOAP DISPENSERS

Stainless steel touch-free dispenser suitable for lotions and disinfectants. 800 ml soap tank.

RODX627H201.0615.053touch-free sanitiser dispenserRODX625H201.0622.783touch-free soap dispenser

WALL MOUNTED SOAP DISPENSERS

Manufactured from high-quality stainless steel, this durable range of soap dispensers is perfect for high use areas such as stadiums, leisure centres, and sports camps. The touch-free range releases a predefined amount of soap when triggered. The four different styles, Rodan, Stratos, Exos and vandal resistant, allow you to choose the perfect fit for the situation.



Touch free operation



304 stainless steel



Hygienic material



Easy to clean

SOAP AND SANITISER DISPENSERS Flexible free-standing solutions for all establishments

Liquid soap and hand sanitiser dispensers

Manufactured from high quality stainless steel, the free-standing dispensers are ideal for the entrance of various environments, including busy stadiums from cricket to football and rugby; these robust dispensers can withstand a high number of daily uses. The maintenance team can easily refill each unit through the key-lock fronts or access panel, and the free-standing design and battery-powered options add ultimate flexibility when positioning.



operation

sanitiser

material clean



DVS TOUCH-FREE HAND SANITISER DISPENSER WITH STAND

steel

High quality stand with a small footprint which includes a DVS branded bib sanitiser dispenser and concealed 1.6 -2 litre refillable bottle.* Please note the DVS branded dispenser is only suitable for alcohol-free sanitiser.

AC00-050	201.0624.808	
	201.0631.912	Alcohol-free 5 litre gel refill

TOUCH-FREE SANITISER/SOAP DISPENSER WITH SLIMLINE STAND

Slimline stand with a small footprint and anti-spill tray. All touch-free dispensers have inspection window and key lock.*

RODX627H-STD37	201.0624.739	Rodan sanitiser dispenser
RODX625H-STD37	201.0624.735	Rodan soap dispenser
STRX627-STD37	201.0631.094	Stratos sanitiser dispenser
STRX625-STD37	201.0624.801	Stratos soap dispenser
EXOS625X-STD37	201.0624.803	Exos. soap dispenser
EXOS627X-STD37	201.0631.096	Exos. sanitiser

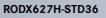
TOUCH-FREE SOAP/HAND SANITISER DISPENSERS WITH PREMIUM STAND

Premium stand with a small footprint and anti-spill tray. All touch-free dispensers have inspection window and key lock.*

RODX627H-STD36	201.0624.740	Rodan sanitiser dispenser
RODX625H-STD36	201.0624.737	Rodan soap dispenser
STRX627-STD36	201.0631.097	Stratos sanitiser dispenser
STRX625X-STD36	201.0624.802	Stratos soap dispenser
EXOS625X-STD36	201.0624.804	Exos. soap dispenser
EXOS627X-STD36	201.0631.098	Exos. sanitiser

*Junior heights and manual dispensers are also available.





Touch-free sanitiser dispenser station

Touch-free sanitiser dispenser station with built in sensors, manufactured from quality stainless steel. A clean shot of liquidsoap is dispensed automatically without any need to touch the unit, reducing cross contamination and substantially improving hygiene in the washroom.

AC00-053 201.0657.799

24 - 25



Completely touch-free hand washing places for optimum hand hygiene

KEEP VISITORS HYDRATED Drinking fountains for all types of facilities



26 - 27

STAINLESS STEEL CENTINEL DRINKING FOUNTAIN

Manufactured from 1.2mm thick grade 304 stainless steel. Supplied complete with 19mm waste.

G20100N 213.0000.011 Bubbler only G20109N 213.0000.013 Bubbler & bottle filler

STAINLESS STEEL DRINKING FOUNTAIN

Manufactured from 1.2mm thick grade 304 stainless steel. Designed with a flat pressed rectangular top with rounded edges.

ANMX300 213.0000.024 Bubbler only ANMX306 213.0000.002 Bubbler & bottle filler

STAINLESS STEEL DRINKING FOUNTAIN WITH PEDESTAL

Manufactured from 1.2mm thick grade 304 stainless steel. Designed with a flat pressed rectangular top.

ANMX301 213.0000.025 Bubbler only ANMX307 213.0000.003 Bubbler & bottle filler

FLOOR STANDING CHILLED DRINKING FOUNTAIN WITH WATER FILTER

The fountain is for connection direct to the water mains to supply an unlimited amount of fresh chilled water.

ANMX308 213.0000.004 Bubbler only ANMX309 213.0000.005 Bubbler & bottle filler

FRANKE DRINKING FOUNTAINS

The free-standing or wall-mounted drinking fountains, made of stainless steel, are the perfect addition to ensure outstanding customer satisfaction. Combined with bubblers and bottle fillers, they can quench the thirst of any visitor, from sports enthusiasts to music-loving concertgoers and everyone in between.



steel



Chilled options



Easy to install



Breeam fixing kit available

SANITARYWARE High end alternative washrooms



28 - 29

CAMPUS FLOOR STANDING PUSH FIT WC PAN

Manufactured from grade 304 steel. Flushing certified to EN 997, concealed flushing rim with min. 4 litre flushing capacity.

CMPX597B	205.0000.012	Black seat and lid
CMPX597G	205.0000.013	Grey seat and lid
CMPX597W	205.0000.015	White seat and lid

CAMPUS WALL MOUNTED PUSH FIT WC PAN

Manufactured from grade 304 steel. Flushing certified to EN 997, concealed flushing rim with min. 4 litre flushing capacity.

CMPX592B	205.0000.002	Black seat and lid
CMPX592G	205.0000.003	Grey seat and lid
CMPX592W	205.0000.005	White seat and lid

GRP BACK TO WALL WC

High-security WC pan, manufactured from high performance glass reinforced polyester (GRP)material. Dimensions: 400 x 420 x 510mm (w x h x d)

VR01-010 205.0630.320

SANITARYWARE

Modern washrooms need to be functional, stylish and long-lasting. Franke has designed a range of robust sanitaryware for various facilities, whether a simple renovation or complete washroom revamp.

Franke's stainless steel and GRP WCs are perfect for busy entertainment and sports venues as the range is manufactured from highly robust and hard-wearing materials. The Dart Valley branded flush valves and cisterns can complete any busy washroom and provide a water-saving solution.





steel





Robust construction




Easy to clean



Easy to install

PUBLIC WASHROOMS

Save water with standard and waterless urinals



30 - 31

URINAL POD

Stainless steel urinal pod with punched waste. Designed to be wall mounted with a single concealed urinal.

CMPX539P 205.0664.928 342 x 647 x 313 mm

WATERLESS URINAL SLAB

Stainless steel waterless urinal slabs, easy to maintain with unique key system, available with left and right hand wastes.

G20125L	205.0560.088	1200mm left hand
G20125R	205.0000.066	1200mm right hand
G20126L	205.0553.762	1800mm left hand
G20126R	205.0553.763	1800mm right hand

CENTINEL SLAB URINAL

Stainless steel urinal with concealed sparge pipe. Bespoke lengths and exposed sparge pipe options are also available.

CEN120C	205.0651.539	1200 x 300 x 555mm (9l)
CEN150C	205.0651.635	1500 x 300 x 555mm (9l)
CEN180C	205.0651.540	1800 x 300 x 555mm (13.5l)
CEN240C	205.0651.631	2400 x 300 x 555mm (13.5l)

STAINLESS STEEL URINALS

Over half of 'domestic' water used in commercial premises can be due to urinals operating without flush controls; therefore, adding the proper flush controls or installing waterless products can vastly reduce water bills with minimal initial outlay.

All Franke branded urinals are manufactured from robust 1.2mm thick grade 1.4301 (304) stainless steel with a satin finish. The urinals have been specifically designed for easy installation and maintenance.



Water saving



Efficient design



304 stainless steel



Easy maintenance



Robust materia

WC AND URINAL FLUSHING Water saving flush valves kits and programmable sensors

Flush valves

The DVS branded flush valves are ideal for all high usage washrooms such as football stadiums and training grounds as they provide reliable water-saving benefits. The flush valve can be set to flush automatically or by wave operation, reducing the risk of cross-contamination. Both auto and wave options have dual flush capability, although a single 4-litre flush is recommended. The flush valve has been designed to be compatible with most WC cisterns on the market. Therefore, there is no need to change the existing plumbing as it can be retrofit to existing installations.



WC FLUSHVALVE KIT WITH PROGRAMMABLE SENSOR

Low voltage WC flushvalve kit with programmable sensor.

WC03-013	209.0610.660	1 ½" base
WC03-014	209.0611.269	2" base



PROGRAMMABLE URINAL SENSOR

Wall mounted brushed stainless steel urinal sensor complete with 3m extension cable.

AC02-023 209.0628.712

Required

AT00-221 208.0628.714 Single station mains kit with anti-microbial valve (other station kits available)



WC FLUSHVALVE KIT WITH WAVE-ON SENSOR

Standard WC flushvalve kit with vandal resistant wave-on sensor and 3m cable.

WC03-022	209.0606.400	1 1⁄2" base	
WC03-023	209.0643.162	2" base	



FLUSHMATIC DOWNLIGHTER KIT

Flushmatic downlighter kit designed for suspended ceilings, mains operated. Ideal for urinal troughs when individual sensors can't be used.

UC01-024 205.0611.785



WRAS Approval for flushvalve only

WRAS



Water conservation

DVS branded flush controls typically save 30% of water usage and costs. The range has been designed with adjustable settings for optimum flush, purge, lock-outs and more. The DVS flush controls exceed the BREEAM 6 litre base level for water efficiency. The WRAS approved kits are optimised for water conservation operating as low as 4 litres per flush.

32 - 33

CLEANING SOLUTIONS

Janitorial, cleaning and general purpose sinks



34 - 35

FLOOR STANDING STAINLESS STEEL JANITORIAL UNIT

Manufactured from grade 1.4301 (304) stainless steel (lower bowl 0.9mm thick) complete with monobloc mixer.

G20050N 207.0000.058

FLOOR STANDING STAINLESS STEEL BUCKET SINK

Manufactured from grade 1.4301 (304) stainless steel, material thickness 1.2mm, with splash back, hinged grating, 38mm BSP waste fitting.

G21663N 207.0000.060

REVERSIBLE SINKS

Manufactured from grade 304 stainless steel these multipurpose sinks are ideal for canteens or staff room sinks.

F0306NP	203.0529.988	Single bowl sink
F0309NP	203.0529.985	Bowl 1/2 sink

MAINTENANCE

Cleaning and janitorial can often be an afterthought when designing and specifying products for large establishments such as sports stadiums and event venues. However, maintaining a building to a high standard is one of the most critical factors for facilities with a high footfall.

Franke's cleaning and janitorial range includes general kitchen sinks, bucket and cleaners sinks, janitorial units, and various utility sinks. All manufactured from grade 304 stainless steel guarantee the best quality to maintain large establishments to a high standard.



Quality stainless steel



Easy to clean



Low maintenance



Robust materials

CATERING SOLUTIONS Stainless steel solutions for all recreational environments

Catering and hand washing

Franke Water Systems has a range of solutions for football stadiums, bowling alleys, sports centres and more. The range includes catering sinks, preparation tables and a variety of wall shelves. Manufactured from grade 304 stainless steel, this material is highly durable, resistant to corrosion and long-lasting. Stainless steel is the perfect material for any large catering environment, from stadium canteens to stadium courts and restaurants. A range of optional supports, stands and shelves (sold separately) and complementary parts including taps and waste kits provide a complete solution.





SINGLE BOWL SINGLE DRAINER MINI CATERING SINK

Manufactured from 1.2mm thick austenitic grade stainless steel polished to a satin finish. Dimensions: $1000 \times 900 \times 600$ mm (W x H x D)*

E20601L	214.0000.000	Left hand drainer
E20601R	214.0000.004	Right hand drainer



SINGLE BOWL MIDI CATERING SINK

Manufactured from 1.2mm thick austenitic grade stainless steel polished to a satin finish. Dimensions: 750 x 900 x 650mm (W x H x D)*

E20608N 214.0493.164



MINI WALL TABLES

Mini wall tables are manufactured from 1.2 thick austenitic grade stainless steel polished to a satin finish.*

F20601Z	214.0000.121	1200 x 900mm
F20600Z	214.0000.119	900 x 600mm



WALL SHELVES

 Manufactured from 1.2mm thick grade 1.4016

 (430) stainless steel polished to a satin finish.

 F10512N
 214.0000.168
 900 x 300mm

 F10515N
 214.0000.171
 1800 x 300mm

Additional variants and sizes are available, please get in touch to request more information.

*Stand pack sold separately.



36-37

ACCESSIBLE FOR EVERYBODY Doc M sanitaryware

Doc M sanitaryware support packs

At least one accessible toilet must be available in public buildings to comply with the building regulations. Franke has designed several products with various considerations, including aesthetics, durability and the user's specific needs. The range is suitable for many education establishments. It includes stainless steel and epoxy coated coloured grab rails to make the washroom experience as easy as possible for whoever the user may be.

The Contina grab rails made of non-slip stainless steel will allow you to grip the rail even if wet. The Doc M compliant range includes various support rail packs and full Doc M sanitary and support rail packs. A bespoke range of grab rails is available to create a unique washroom style or suit specific needs; any colour and length are possible.

WC packs include:

- 4 x stainless steel grab rails 600mm
- 1 x Stainless steel drop down rail 760mm (blue), 850mm (stainless)
- Stainless steel back rests and cushion 24mm (blue),150mm (stainless)

Accessories, taps and basins sold separately

Features

- Slip resistant high quality stainless steel
- Accessible tap with ergonomic lever
- Raised height WC
- Comfortable PU foam back rest cushion
- Matching stainless steel accessories available as extras

CNTX106S	202.0574.570	Contina stainless steel WC pack
GRBX206BNP	202.0572.501	Grabex blue coated steel WC pack
ANMX150L	203.0611.023	Stainless steel hand rinse basin, left hand tap hole
ANMX150R	203.0611.022	Stainless steel hand rinse basin, right hand tap hole
F5LM1010	208.0511.861	F5 single-lever pillar mixer tap

materials



304 stainless Doc M LABC and LBSS High quality compliant approved layouts steel



38 - 39

NORTHERN OFFICE

Franke Water Systems 14 Napier Court Gander Lane Barlborough S43 4PZ Phone +44 (0)1246 458900 ws-info.uk@franke.com www.franke.co.uk

SOUTHERN OFFICE

Dart Valley Systems Kemmings Close Long Road Paignton, Devon TQ4 7TW Phone +44 (0) 1803 529021 sales@dartvalley.co.uk www.dartvalley.co.uk



